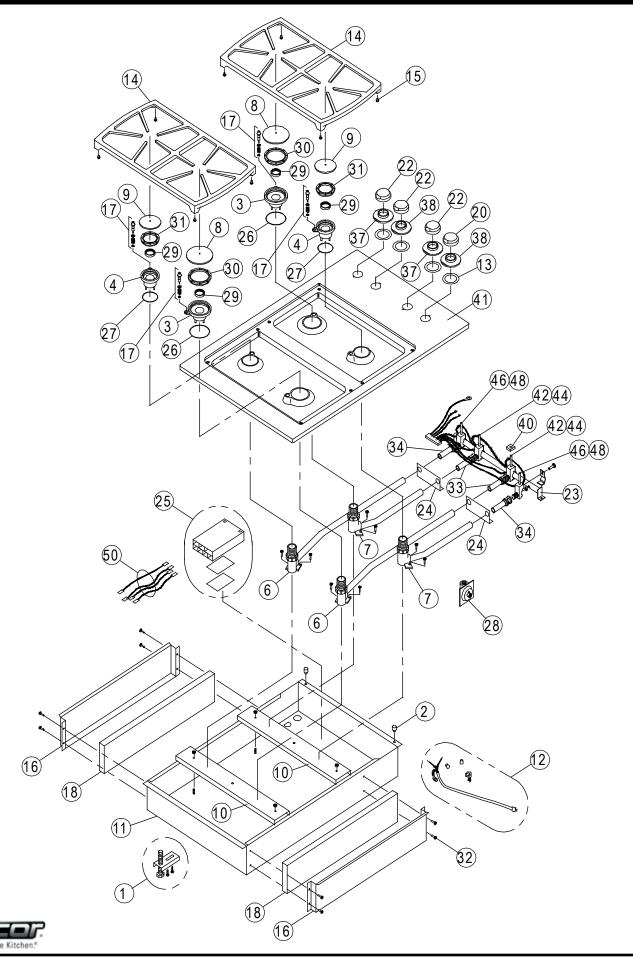


Page	Description
2	Assembly Before SN MF0000000
3	Parts Before SN MF000000
4	Assembly After SN MF000000
5	Parts After SN MF000000

IMPORTANT: SGM364 units with a serial number of MF0000000 or later are equipped with a 14,000 BTU (D size) burner and other minor changes. Please take care when ordering parts and check the serial number so that you do not order incorrect parts or confuse newer units with older cooktops that do not have the 14,000 BTU burner.

SGM364 - Assembly Before Serial # MF0000000



Page 2

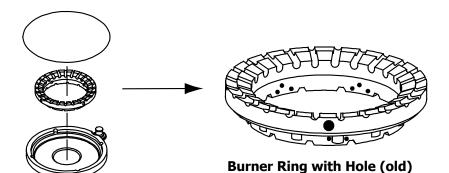
SGM364 - Parts Before Serial # MF0000000

TTEN4	DADT#	Do a suitable a
ITEM	PART#	Description
1	12277	Bracket, Hold Down (set of 2)
2	83578	Bumper, Rubber (Chassis)
3	62952	Burner Base (C)
4	62951	Burner Base (B)
6	82676	Burner Tube (Long)
7	82675	Burner Tube (Short)
8	86523BM	Burner Cap (C)
9	86524BM	Burner Cap (B)
10	26209	Channel Support
11	27433	Chassis Box
12	82562	Cord Assy.
13	82973	Gasket, Spill Protector
14	72467SB ¹	Grate ¹
15	66916	Grate Support Pad (set of 4)
16	26011	Heat Shield
17	76482-001 ²	Ignitor Assy. ²
18	26055	Insulation Heat Shield (2 pieces)
20	82977	Knob with Logo
22	82974	Knob w/o Logo
23	86470	Manifold w/o Valves

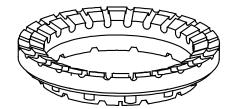
ITEM	PART#	Description
24	26035	Manifold Bracket
25	86526	Spark Module Assy.
26	86397	O-Ring (C)
27	86937	O-Ring (B)
28	82540	Regulator
29	86405	Ring, Nut
30	86407	Ring, Burner (C)
31	86408	Ring, Burner (B)
32	83306	Screw
33	86373	Air Shutter (C)
34	86372	Air Shutter (B)
37	62284SSL	Spill Protector, Left
38	62284SSR	Spill Protector, Right
40	103789	Switch, Micro (Ignition)
41	26047	Top Frame
42	86490	Valve (Large LP)
44	86488	Valve (Large Nat)
46	86489	Valve (Medium LP)
48	86487	Valve (Medium Nat)
50	82782	Wire Harness, Ignitors

¹The grates have been redesigned. You may need to replace both grates to make sure they match.

²**IMPORTANT:** The ignitor assembly and burner rings were redesigned on later versions of the cooktop. The older designs are no longer available. The new ignitor design only works with the newer burner ring design, while the new burner ring design is compatible with all versions of the ignitor assembly. When replacing the ignitor assembly check to make sure the latest version of the burner ring is installed. If the burner ring has a hole on its side (see diagrams below), it must be replaced with correct size (B or C) of the newer version. Items 30 and 31 above list the part number for the newer versions of the burner ring.



Does not work with new version of ignitor assembly.

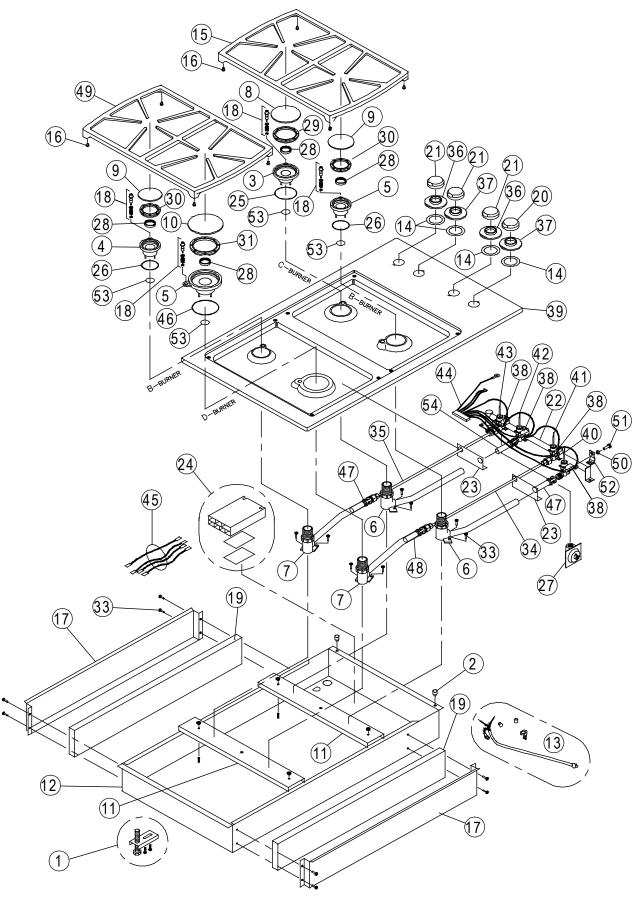


Burner Ring without Hole (new)

Works with all version of ignitor assembly.



SGM364 - Assembly After Serial # MF0000000





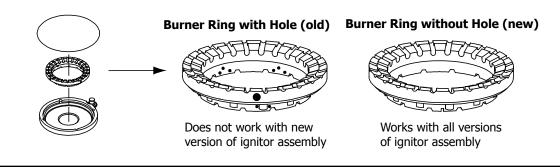
SGM364 - Parts After Serial # MF0000000

ITEM	PART#	Description
1	12269	Bracket, Hold Down (set of 2)
2	83578	Bumper, Rubber (Chassis)
3	62952	Burner Head (C)
4	62951	Burner Head (B)
5	62953	Burner Head (D)
6	82675	Burner Tube (Long) Base
7	62144	Burner Tube (Short) Base
8	86523SB	Burner Cap (C)
9	86524SB	Burner Cap (B)
10	62022BM	Burner Cap (D)
11	26029	Channel Support
12	27433	Chassis Box
13	82562	Cord Assy.
14	82973	Gasket, Spill Protector
15	72467SB ¹	Grate Pack for B and C size burners ¹
16	66916	Grate Support Pad (set of 4)
17	26012	Heat Shield
18	76482-001 ²	Ignitor Assy. ²
19	26055	Insulation, Heat Shield
20	82977	Knob with Logo
21	82974	Knob w/o Logo, Gas
22	86470	Manifold w/o Valves
23	26035	Manifold Bracket
24	86526	Spark Module Assy.
25	86397	O-Ring (C)
26	86937	O-Ring (B)
27	82540	Regulator
28	86405	Ring, Nut
29	86407 ³	Ring, Burner (C) ³
30	86408 ³	Ring, Burner (B) ³
31	86918 ³	Ring, Burner (D) ³

ITEM	PART#	Description
32	72929 ³	Burner Ring Set (not shown) ³
33	83306	Screw
34	62905	Burner Tube with Shutter, NG
35	62925	Burner Tube with Shutter, NG
36	62284SSL	Spill Protector, Left
37	62284SSR	Spill Protector, Right
38	103789	Switch, Micro (Ignition)
	36419BP	Top Frame, Black
39	36422S	Top Frame, Stainless
	36419RP	Top Frame, White
40	86483	Valve, B, NG
40	86485	Valve, B, LP
41	66251	Valve, D, NG
41	66004	Valve, D, LP
42	86484	Valve, C, NG
42	86486	Valve, C, LP
43	86487	Valve, B, NG
43	86489	Valve, B, LP
44	86531	Wiring Harness, complete
45	14665	Ignitor Wires
46	86395	O-Ring (D)
47	86372	Air Shutter (B)
48	86421	Air Shutter (D)
49	72470SB ¹	Grate Pack for B and D size burners ¹
50	86385	Gasket
51	86386	Screw
52	86384	Latch
53	86936	O-Ring, Small
54	86373	Air Shutter (C)
-	62933	Wire Jacket (not shown)

¹Effective with revision G of the cooktop, the grates were redesigned. On cooktops manufactured before revision G, all three grates may need to be replaced to make sure they match.

³For complete burner set of burner rings, order part number 72929. 72929 contains 2 B size rings, 1 C size ring and 1 D size ring.



²**IMPORTANT:** The ignitor assembly and burner rings were redesigned on later versions of the cooktop. The older designs are no longer available. The new ignitor design only works with the newer burner ring design, while the new burner ring design is compatible with all versions of the ignitor assembly. When replacing the the ignitor assembly check to make sure the latest version of the burner ring is installed. If the burner ring has a hole on its side (see diagrams below), it must be replaced with correct size (B, C or D) of the newer version. Items 29, 30 and 31 above list the part numbers for the newer versions of the burner ring.